

# FLORIDA DEPARTMENT OF TRANSPORTATION - DISTRICT SIX

TRANSPORTATION SYSTEMS MANAGEMENT & OPERATIONS (TSM&O)

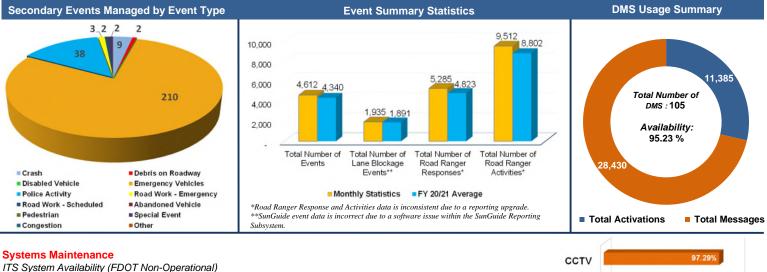
1001 N.W. 111 Avenue Miami, Florida 33172 Phone: 305.470.5757 Fax: 305.470.5832 SunGuide.info

# FSM&O Summary Report – July 2021

# **Milestones:**

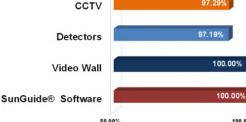
- Coordinated with Project Managers and CEI for various construction closures. Created all pre-event and construction messaging plans for: I-395/SR 836/I-95 Design-Build, Golden Glades Multimodal Center, Express Lane Tubular Marker Maintenance, ITS Device Replacement Projects, SR 5/Old Seven Mile Bridge from Knights Key to Pigeon Key, and US 1 Keys Construction (Multiple Projects)
- Special event coordination for City of Miami Beach traffic control detail
- Monitored traffic conditions related to public demonstrations along Palmetto Expressway
- Conducted express lanes training for District Five TMC staff
- Supported traffic signal operations along SW 8 Street during public demonstrations ٠

# **TMC Operations**



# Systems Maintenance

| <i>y</i>                   |           |         |  |  |  |  |  |  |  |
|----------------------------|-----------|---------|--|--|--|--|--|--|--|
| Subsystem                  | July 2021 | Target  |  |  |  |  |  |  |  |
| TMC Systems (critical)     | 99.98%    | ≥99.90% |  |  |  |  |  |  |  |
| TMC Systems (non-critical) | 98.40%    | ≥98.00% |  |  |  |  |  |  |  |
| www.sunguide.info          | 100.00%   | ≥98.00% |  |  |  |  |  |  |  |



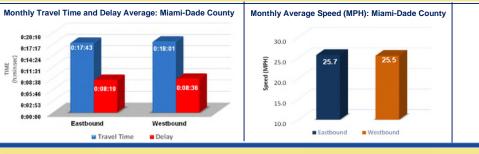
100 00%

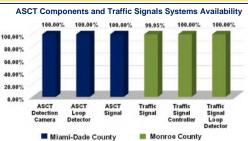
# **TMC Operations Performance**

|   | Non-Toll General Use Lanes |          | Express Lanes |          | Incident Clearance  | 1         | -           | _              | _             | 0:59:48             |  |
|---|----------------------------|----------|---------------|----------|---|-----------|-------------|----------------|---------------|---------------------|--|
| Performance Measure   | July<br>2021               | Target   | July<br>2021  | Target   | Roadway Clearance   |           | 0:11:13     |                | 0:38:24       |                     |  |
| DMS Efficiency (Lane Blockage)***                                   | 100%                       | ≥95%     | 100%          | 100%     | Road Ranger Response  | 0:00:47   |             |                |               |                     |  |
| TMC Operator Error Rate (Lane Blockage)***                          | 0.18                       | ≤0.20    | 0.08          | ≤0.10    | TMC Verification  | 1         |             |                |               |                     |  |
| TMC Operator Error Rate (Non-Lane Blockage)                         | 0.07                       | ≤0.20    | 0.06          | ≤0.10    | TMC Detection   | 0:00:00   | 1.          |                |               |                     |  |
| Road Ranger Dispatching Average (Lane Blockage)                     | 0:00:33                    | ≤0:02:00 | 0:00:45       | ≤0:00:60 | 0:0   | 0:00      | 0:15:00     | 0:30:00        | 0:45:00       | 1:00:00             |  |
| Event Confirmation Average (Lane Blockage)                          | 0:00:54                    | ≤0:02:00 | 0:00:22       | ≤0:00:60 | Time Duration in Hours:Minutes:Seconds  |           |             |                |               |                     |  |
| Time to Post DMS Average (Lane Blockage)                            | 0:01:47                    | ≤0:03:00 | 0:01:02       | ≤0:01:30 | Note: Roadway   | Tlearance | for July 20 | )21 affected h | v nublic demo | nstrations along SR |  |
| Agency Notification Average (Lane Blockage)                         | 0:01:45                    | ≤0:07:00 | 0:01:17       | ≤0:04:00 | Note: Roadway Clearance for July 2021 affected by public demonstrations along SR<br>826 and City of Miami Beach maintenance of traffic setups along I-195 and I-395 |           |             |                |               |                     |  |
| ***As of June 1, 2021, values are computed from randomized sampling | for lane blockage even     | nts.     |               |          | -   |           |             |                |               |                     |  |

#### **Active Arterial Management**

Miami-Dade County SW 8th Street ASCT Pilot Project from SW 142nd Avenue to SW 67th Avenue and Monroe County Traffic Signal System (MCTSS) from MM4.4 to MM106.5 Monday - Friday from 7:00 am - 7:00 pm





File Code: 502.4.3.1

Publication Date: August 10, 2021