

FLORIDA DEPARTMENT OF TRANSPORTATION - DISTRICT VI TRANSPORTATION SYSTEMS MANAGEMENT & OPERATIONS (TSM&O)

1001 NW 111 Avenue • Miami, Florida 33172 Phone: 305.470.5757 • Fax: 305.470.5832



ITS Operations Summary Report – November 2017

Milestones:

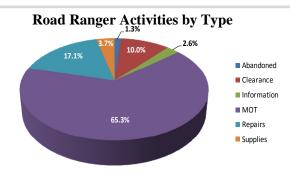
- Supported express lanes tolling configuration for I-75/SR 826 Express Lanes projects.
- Successfully upgraded to SunGuide[®] version 7.0
- Special event coordination for Miami Dolphins, NASCAR Ford Championship Weekend, Dolphins Cancer Challenge, Capital One Orange Bowl
- Coordinated with Project Managers and CEI for various construction closures. Created all pre-event and construction messaging plans for: I-75/SR 826 Express
 Lanes, I-95 Pavement Reconstruction, All Aboard Florida rail grade crossings, Miami Gardens Ramp Improvement, and US-1 Keys Construction (Multiple Projects).

Event Summary:

Statistics	November 2017	FY 16/17 Avg.
Total Number of Events	4,435	4,464
Total Number of Lane Blockage Events***	1,929	1,839
Average Lane Blockage Duration*	0:25:18	0:25:12
Total Number of Road Ranger Responses**	4,487	4,650
Total Number of Road Ranger Activities**	8,344	8,664

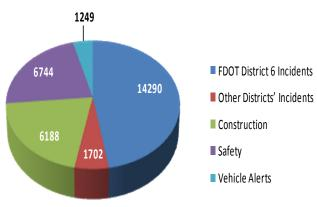
^{*}Includes roadways with Road Ranger coverage and excludes roadwork related events and special events.

^{***}SunGuide event data is incorrect due to a software issue within the SunGuide Reporting Subsystem.



DMS Message by Type

(Total DMS Messages = 30,173)

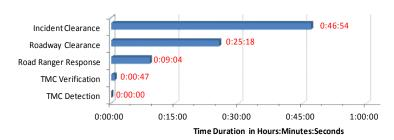


Roadway	# of DMS	# of Activations	# of Messages	Availability
I-95 Mainline	11	1,875	6,880	98.32%
95 Express	6	1,032	3,439	97.27%
I-95 Arterial	8	521	1,942	77.41%
Golden Glades	5	441	1,581	95.71%
SR 826	12	1,415	4,818	99.04%
I-75	3	274	1,152	55.81%
I-195	2	172	735	99.57%
I-195 Arterial	3	187	718	99.39%
SR 826 Arterial	18	1,801	5,547	86.84%
I-395	2	541	1,857	98.77%
US 1 Miami-Dade Co	5	384	1,504	100.00%
US 1 S/ of Florida City	11	-	-	N/A†
Total	86	8,643	30,173	91.99%

Maintenance and TMC Operations:

ITS Systems Availability (FDOT Non-Operational)

Subsystem	November 2017	Target
TMC Systems (critical)	99.99%	>99.90%
TMC Systems (non-critical)	99.28%	≥98.00%
www.sunguide.info	100.00%	≥98.00%
SunGuide® Software	94.57%	N/A
Video Wall	96.77%	N/A
Detectors†	81.84%	N/A
CCTV†	88.15%	N/A
DMS†	91.99%	N/A



Note: Time Durations include FDOT D6 Managed Events only and excludes roadwork and special events. Road Ranger Response excludes Road Ranger detected events.

TMC Operations †Does not include devices currently under repair due to Hurricane Irma

	Non-Toll General Use Lanes		Express Lanes	
Performance Measure	November 2017	Target	November 2017	Target
DMS Efficiency (Lane Blockage)	99.87%	≥95%	100.00%	≥100%
TMC Operator Error Rate (Lane Blockage)	0.15	≤0.20	0.06	≤0.10
TMC Operator Error Rate (Non-lane Blockage)	0.08	≤0.20	0.07	≤0.10
Road Ranger Dispatching Average (Lane Blockage)	0:00:30	≤0:02:00	0:00:17	≤0:00:60
Event Confirmation Average (Lane Blockage)	0:00:59	≤0:02:00	0:00:07	≤0:00:60
Time to Post DMS Average (Lane Blockage)	0:01:54	≤0:03:00	0:00:54	≤0:01:30
Agency Notification Average (Lane Blockage)	0:01:46	≤0:07:00	0:01:17	≤0:04:00

Www.SunGuide.info File Code: 502.4.3.1 Publication Date: December 11, 2017 Page 1 of 1

^{**}Road Ranger Response and Activities data is inconsistent due to a reporting upgrade.