

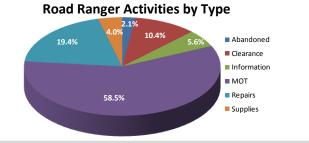


## ITS Operations Summary Report – November 2014

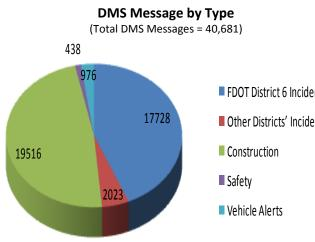
## Milestones:

- Implemented dynamic message signs (DMS) messages to support "Long Distance" traveler information messages on I-95, I-75 and US 1
- Supported Golden Glades Interchange closures related to Sun Life Stadium events
- Coordinated with Project Managers and CEI for various construction related closures (developed and implemented DMS messages)
- Coordinated Interview for Hitotsubashi University for 95 Express (Japan)
- Installed and configured new load balancer for email redundancy
- Analyzed data for adjustment of ramp metering time of day related tables

## **Event Summary:** Statistics November 2014 FY 13/14 Avg. Total Number of Events 3,990 3,555 Total Number of Lane Blockage Events 1,571 1,220 Average Lane Blockage Duration\* 0:28:54 0:27:58 Total Number of Road Ranger Responses 3.998 3,466 Total Number of Road Ranger Activities 7,000 6,424 \*Includes roadways with Road Ranger coverage and excludes roadwork related events and special events.



Traveler Information: There were 51,913 calls from SE Florida to the Statewide 511 system for the month of November 2014.



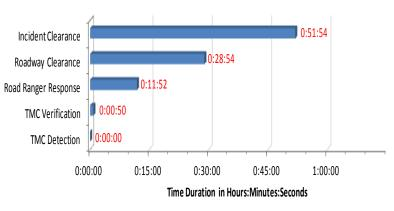
Roadway	# of DMS	# of Activations	# of Messages	Availability
I-95 Mainline	10	2,014	7,567	100.00%
95 Express	4	596	2,016	99.63%
I-95 Arterial	8	1,495	5,780	99.38%
Golden Glades	5	1,321	5,241	98.99%
SR 826	12	1,565	5,526	99.55%
I-75	3	308	1,160	99.84%
I-195	2	251	1,001	99.36%
I-195 Arterial	3	563	2,253	99.73%
SR 826 Arterial	8	1,174	4,194	100.00%
I-395	2	536	2,131	95.09%
US 1 Miami-Dade Co	5	356	1,507	100.00%
US 1 S/ of Florida City	11	376	2,305	93.53%
Total	73	10,555	40,681	98.48%

Note: DMS 15 is undergoing testing for Capital Improvement and is used periodically; messages posted on this device are not computed and system availability is not measured. DMS 2, DMS 3, DMS 6, DMS 109, DMS 110, DMS 111, and DMS 113 along 1-95 (EL Phase 2 project) and two additional DMS along the SR 826 (Section 5 project) are operational and are still under warranty; system availability is not measured.

## TMC Operations and Maintenance: TMC Operations (Travel Lane Blocking Events Only)

The operations (Traver Lane Diversing Livents Only)					
November 2014	Target				
100.00%	>95%				
0.40%	<0.59%				
00:00:45	<0:02:00				
00:00:50	<0:02:00				
00:02:16	<0:05:00				
00:02:05	<0:07:00				
	November 2014   100.00%   0.40%   00:00:45   00:00:50   00:02:16				

ITS Systems Availability (FDOT Non-Operational)					
Subsystem	November 2014	Target			
TMC Systems (critical)	99.98%	>99.90%			
Video Wall	98.57%	N/A			
SunGuide <sup>SM</sup> Software	97.42%	N/A			
CCTV	93.58%	N/A			
DMS	98.48%	N/A			
Detectors	91.69%	N/A			
TMC Systems (non-critical)	99.09%	N/A			



Note: Time Durations include FDOT D6 Managed Events Only and excludes roadwork and special events. Road Ranger Response excludes Road Ranger detected events.

ISO: 60178093

File Code: 501.2.3.2